# D-FS2 Furnace Sensor VIS

Thermography and Live-Video out of the combustion chamber

- Digital video output
- Water or air cooled up to 2000°C in the combustion chamber
- For integration in the D-VTA 200 Thermography System with a temperature measurement range of 800 °C up to 2000 °C
- Special endoscope with high optical resolution



### **Features**

- Digital colour camera
   High resolution with 1280 x 960 pixel
- Application up to 2000 °C
   Air and water cooled versions for use inside the combustion chamber
- Different field of views (FOV)
   Adaption of endoscope to the application
- Lengths up to 1500 mm
   For adaption to wall thickness and installation position
- High availability
   Technology developed for continuous (24/7) operation

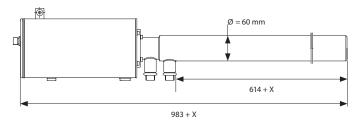
## **Benefits**

- Brilliant live images
   High resolution endoscope combined wi
  - High resolution endoscope combined with modern digital camera: live video in real time
- Flexible system
   Optional upgrades with thermography and analysis modules, adaption to application possible
- Wide view
   Installation with protection tube in the furnace wall,
   no protection window necessary
- Reliable and available
   Automatic retraction from the combustion chamber with optional retraction unit

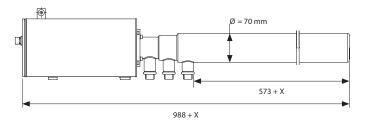
#### **Technial data**

Spectral range	In the optically visible range of light (400 700 nm)	
Field of view	90: 90°, 72°, 54° (diag., horiz., vert.) 60: 60°, 48°, 36° 30: 35°, 28°, 21° 6060: 60°, 48°, 36° (angled)	
Video signal	Resolution 1280 x 960 pixel Digital GigE Vision signal (IP)	
Cooling	W70: Water (Ø cooling jacket = 70 mm) A60: Air (Ø cooling jacket = 60 mm)	
Length of cooling jacket	700 mm 1100 mm 1500 mm	
Special version	Mobile	
Measurement range with D-VTA 200 Software	800 2000 °C	
Weight	D-FS2 VIS W70 – 700 D-FS2 VIS A60 – 700	app. 12 kg app. 10 kg
Max. temperature in combustion chamber	D-FS2 VIS W70 – xxxx D-FS2 VIS A60 – xxxx	up to 2000°C up to 1400°C
Temperature monitoring at endoscope tip	PT100	
Max. ambient temperature	−30 +60 °C (optionally expandable)	
Max. pressure in combustion chamber	–100 +100 mbar	
Cooling media (water cooled)	Amount of cooling water Amount of purge air	>500 l/h >15 Nm3/h
Cooling media (air cooled)	Amount of cooling air Amount of purge air	>35 Nm3/h >15 Nm3/h

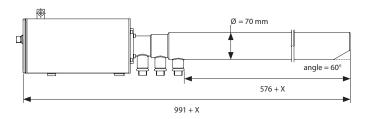
#### D-FS2 furnace sensor VIS | air cooled



#### D-FS2 furnace sensor VIS | water cooled



#### D-FS2 furnace sensor VIS | water cooled, angled







Pictures: hard coal burner (left) cement clinker cooler (right)